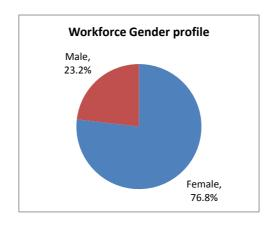
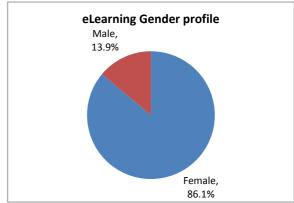
Comparison between eLearning and Workforce Profiles 1 April 2016 - 31 March 2017

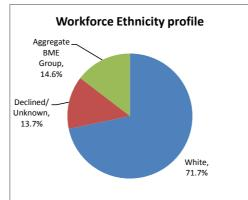



Gender	Workforce	eLearning
Female	76.8%	86.1%
Male	23.2%	13.9%





Ethnicity	Workforce	eLearning
White	71.7%	75.9%
Declined/ Unknown	13.7%	0.0%
Aggregate BME Group	14.6%	24.1%





Disability	Workforce	eLearning
Declaring	97.1%	98.7%
Declining/Unknown	2.9%	1.3%

